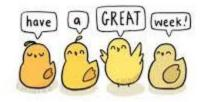
## **English Task – 8.6.20** *Click here for a printable version of this task*



Good morning Year 3. I hope you all had a good weekend! Well done with all of your home learning last week, you are all working so hard and I really enjoy reading all of your blog posts! Keep up the good work ©



#### **Reading Blog**

We have lots of GREAT book reviews on our reading blog, well done for posting on this!

If you have read any new books, we would love to hear all about them. Tell us more on the reading review blog!

https://www.stvincentsprimary.org.uk/blog/year-3-reading-blog/




**Today's focus:** Reading

We will read an extract (part of a text), answer questions and describe a setting.

Our text is:

Rabbit & Bear – A Bite in the Night by Julian Gough & Jim Field



Last week, we started reading Rabbit and Bear. You wrote some excellent diary entries about the events that took place involving the mystery of the tooth marks! We will continue reading this text today.

# Task 1 – Reading

a) Read pages 1-27. Complete the warm up questions below.

*Complete your answers in your yellow homework book or post them on the blog.* 

	Reading		
On page 1-2:			
1. When does R	abbit burst into Bear	's cave?	
a) mid-afternoo	on b) evening c	) early morning	
2. What does R	abbit think the trees of	are doing?	
0			
On page 4:			
2. Bear wants a instead?	scratch from Rabbit	. What does she get	
a) a tickle	b) a wriggle	c) a cuddle	
2. Which thoug	ht makes Bear feel le	ess itchy?	
On page 6-7:			
3. Why does Be	ar look up to the sky?	Ş	

# Task 2 - Setting Description

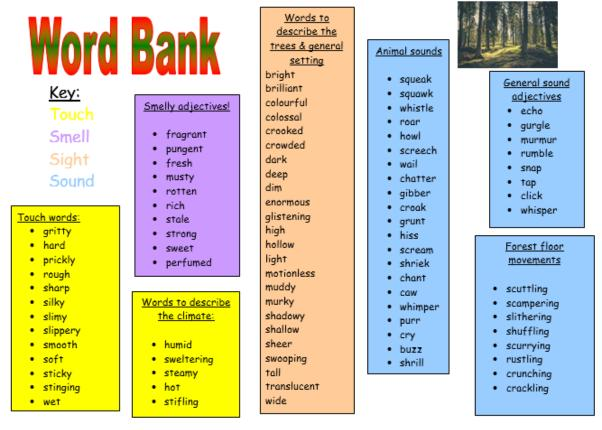
(Complete this in your yellow homework book or on the blog)

In our reading task last week, you answered lots of questions about the story.

Today I would like you to imagine you have entered the forest where Rabbit and Bear explore. Write a setting description of the forest including lots of detail about the things you see and hear around you.

It is very important to think carefully about your vocabulary when writing a setting description to make your writing interesting to read! Remember to start your sentences in different and exciting ways.

Use the word bank below to help you with your setting description.



You may like to use this opening sentence to start your writing or start in your own way!

As I stumbled into the enchanted forest I...

### **Extension - Word Work**

Use your own dictionary or click HERE to find out the meaning of the words below.

- Gulped
- Ferocious
- Trembling

https://kids.britannica.com/kids/browse/dictionary

I look forward to reading all of your answers :-)