Maths Task - 16.6.20

MNP Workbook: 3B

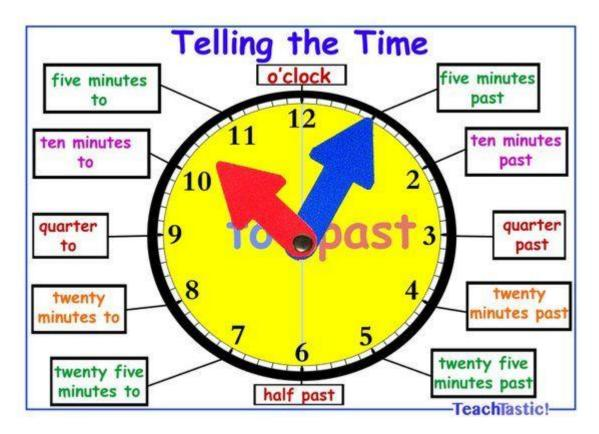
Chapter 9: Time

Lesson 3&4: Telling the Time (pages 37&38)

Skill: I can tell time using vocabulary, such as o'clock, a.m/.p.m., morning, afternoon, past and half past.

Great work Class 3 on recapping all about length, mass and volume during our measure topic! The word problems can be quite tricky so well done for having a good try!

We will now recap on time. Telling the time can be quite tricky, make sure you click on lots of the links I have provided to help support your learning.



Click HERE to recap on telling the time.

In Focus

Charles leaves school at 1:30 p.m. Can you tell the time in other ways?



Let's Learn



It is 1:30 p.m. It is 1:30 in the afternoon.



2



It is half past one in the afternoon.





It is 30 minutes past one in the afternoon.

4 Charles arrives in school at



every school day.





8:25 a.m.

8:25 in the morning.



25 minutes past 8 in the morning.

In Focus

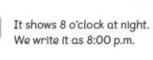


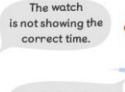


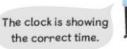


At what time did the train arrive?














It shows 13 minutes past 8 at night. We write it as 8:13 p.m.

The train arrived at 8:13 p.m.

Complete the Guided Practice below.

Write down the time using a.m. or p.m.

Match the clocks that show the same time.



Now you have warmed up, you are ready to complete your Maths No Problem worksheets.



Complete Maths No Problem worksheet 3&4 (pages 37&38). If you have already completed these worksheets, click here for blank MNP worksheets. Once you have

completed, ask an adult to help check your answers using the MNP website.

Support

If you are finding these worksheets tricky, click HERE for some help!

If you need to ask a question, post it on the blog and I can help.

Consolidation

Click HERE for the White Rose Maths extension booklet. Click HERE to complete some telling the time games.